

## **PERFORMANCE GUARANTEE**

Max power decrease from 2<sup>nd</sup> year 0.5%/year

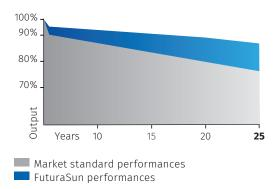
97% at the end of first year
90% at the end of 20<sup>th</sup> year
87% at the end of 25<sup>th</sup> year



POWER RANGE -0.35 %/°C TEMPERATURE COEFFICIENT

82 mr

108 HALF-CUT MBB CELLS



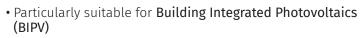


# **GENERAL FEATURES & KEY BENEFITS**



RAL 3009

• 25-year performance guarantee & 15-year product warranty



- Red coloured glass and frame for special architectural requirements (similar to RAL 3009)\*
- For buildings of high aesthetical value and for areas subject to landscape constraints
- Less shades and more reflected light to the cell thanks to the round ribbon





- 2 independent section design secures a higher energy yield under shaded conditions
- Long cable as standard suitable for landscape configurations

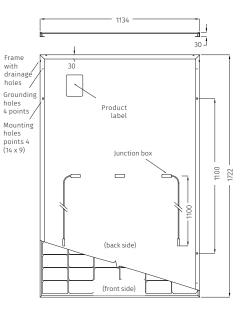
For detailed information please refer to the installation manua





### MECHANICAL SPECIFICATIONS

Dimensions	1722 x 1134 x 30 mm
Weight	20.8 kg
Glass	Red colour, tempered, thickness, 3.2 mm
Cells	108 monocrystalline half cut MBB PERC cells 182 x 91 mm
Frame	Varnished aluminium frame with mounting and drainage holes
Junction boxes	Certified according to IEC 62790, IP 68 approved, 3 bypass diodes
Cables	Solar cable, length 1100 mm or customized assembled with MC4-compatible plugs
Maximum reverse current (Ir)	25 A
Maximum system voltage	1000 V (1500 V on request)
Mechanical load (snow)	Design load: 3600 Pa 5400 Pa (including safety factor 1.5)
Mechanical load (wind)	Design load: 1600 Pa 2400 Pa (including safety factor 1.5)
Protection Class	II - accordance to IEC 61730



Note: dimensions in mm, tolerance +/- 2 mm

ELECTRICAL DATA - STC*		FU 340 M	FU 345 M	FU 350 M
Module power (Pmax)	W	340	345	350
Open circuit voltage (Voc)	V	36.85	37	37.14
Short circuit current (Isc)	А	11.59	11.71	11.83
Maximum power voltage (Vmpp)	V	30.59	30.71	30.83
Maximum power current (Impp)	А	11.12	11.24	11.36
Module efficiency	%	17.41%	17.66%	17.92%

ELECTRICAL DATA - NMOT**		FU 340 M	FU 345 M	FU 350 M
Module power (Pmax)	W	257	261	265
Open circuit voltage (Voc)	V	34.76	34.91	35.06
Short circuit voltage (Isc)	А	9.13	9.23	9.32
Maximum power voltage (Vmpp)	V	28.64	28.76	28.87
Maximum power current (Impp)	А	8.98	9.08	9.18

### **TEMPERATURE RATINGS**

Temperature coefficient lsc	%/°C	0.05
Temperature coefficient Voc	%/°C	-0.28
Temperature coefficient Pmax	%/°C	-0.35
NMOT**	°C	45
Operating temperature	°C	from -40 to +85

#### PACKAGING INFORMATION

Quantity / Pallet	36 pcs
Container 40' HQ	936 pcs / 26 pallets

\*Standard Test Conditions STC: 1000 W/m² - AM 1.5 - 25 °C - tolerance: Pmax (±3%). Voc (±4%). Isc (±5%) \*\*Nominal Module Operating Temperature NMOT: 800 W/m² - T=45 °C - AM 1.5 Notice: All data and specifications are preliminary and subject to change without notice.



Riva del Pasubio, 14 35013 Cittadella Italy Tel + 39 049 5979802 info@futurasun.it www.futurasun.com

